### **EV-SCM Module**

#### Installation Leaflet EV-SCM Issue 3

NITTAN



Fig. 1 EV-SCM Sounder Notification Module

# INTRODUCTION

The EV-SCM Sounder Control Module is designed to provide an output, in response to a command signalled from a controller, to activate a number of polarised and suppressed sounders. The sounders are powered from an independent power supply and the module is capable of passing up to a maximum of 2A.

# **FEATURES**

Use an EN54 approved PSU, to supply the source power for EV-SCM dc applications:

- EV-SCM can switch up to 2A
- EV-SCM supervises power supply.
- EV-SCM monitors the wiring to signalling devices and will not switch on (even if commanded to do so), if a short circuit occurs. This prevents a single short circuit condition from disabling more than the output that contains the short-circuit.

### 24V Input Power Voltage Requirement:

26.4V Max., 21.9V min. This allows for 0.9V max. voltage drop between a suitable power supply and the **EV-SCM**.

An LED reports **EV-SCM** status to the user. The LED lights when the **EV-SCM** has been commanded to activate.

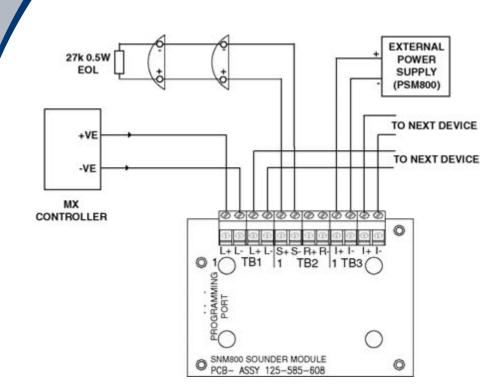


Fig. 4 Simplified Wiring Diagram showing Sounders wired in a Spur Configuration

Δ

## Installation Leaflet EV-SCM Issue 3

65

# **TECHNICAL SPECIFICATION**

Type Identification Value: System Compatibility:

Loop Voltage: Environment: Operating Temperature: Storage Temperature: Operating Humidity:

Dimensions (HWD): Mounting Requirements:

Wire Size:

### **Battery Requirements:**

Stand-by current: Alarm current: Use only with Evolution Fire Alarm panels which support this product 20 - 38 Vdc Indoor Application only -25° to +70°C -40° to +80°C Up to 95% non-condensing 87 x 148 x 14mm One MK dual gang backbox surface mount Min 1.5mm<sup>2</sup> Max 2.5mm<sup>2</sup>

0.75mA max 4.5mA max

### Addressable Device Conditions:

- Normal
- Output Active
- Short Circuit wiring fault
- Open Circuit wiring fault
- Input Power fault
- Device Type invalid
- Device No Response

### Notification Circuit:

Max. Circuit Voltage Drop: 3.0V dc Notification Circuit EOL: 27k ohms, 0.5 watt Output Current: 2A max @ 24V dc Declaration of Performance: 00114 CPR Certificate: 0905-CPR-00114 UKCA Certificate: 0359-UKCA-CPR-00001

# **ELECTROMAGNETIC COMPATIBILITY**

### The EV-SCM complies with the following:

Product family standard EN50130-4 in respect of

- Conducted Disturbances, Radiated Immunity,
- Electrostatic Discharge, Fast Transients and
- Slow High Energy
- EN50081-1 for Emissions

**EV-SCM Module** 

#### Installation Leaflet EV-SCM Issue 3

## WIRING NOTES

#### The following notes apply:

- There are no user-required settings (such as switches or headers) on EV-SCM.
- 2) All wiring must conform to the current edition of IEE Wiring Regulations and BS5839 part 1.
- 3) All conductors to be free of earths.
- **4)** All Notification appliances must be polarised and suppressed.
- 5) Verify the correct polarity of wiring before connecting the EV-SCM to the addressable loop circuit.
- 6) For EV-SCM typical wiring configurations (see Figure 4).

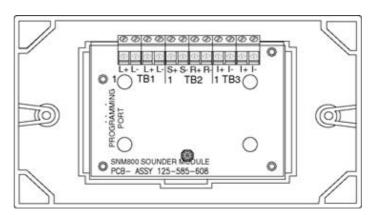


Fig. 2 EV-SCM Fitted to Cover

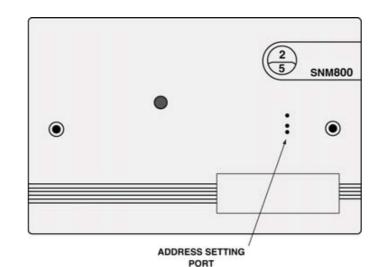


Fig. 3 EV-SCM Sounder Notification Module Facia Plate

#### Installation Leaflet EV-SCM Issue 3

## **ADDRESS SETTINGS**

The **EV-SCM** must have its Loop Address programmed prior to installation with the EV-AD2 Programmer, using the Universal Addressing Lead (Two Pin) supplied with the EV-AD2 kit, by connecting Red pin to L+ & Black pin to L- on the reverse of the device. You can also use the EV Module Addressing Lead (Three Pin) via the Programming Port in the front cover (See Fig.3), after the device is installed.

**Note:** Once the address has been programmed, take note of the device location and address number, to include on site drawings.

# CABLING

Cables are to be selected in accordance with the requirements of the current issue of BS5839. A maximum of one 1.5mm<sup>2</sup> or one 2.5mm<sup>2</sup> cable may be connected at any one terminal.

# ASSOCIATED EQUIPMENT

The module fits onto a standard dual-gang MK box. The module may drive a **EV-SBM** Sounder Booster Module.

## ORDERING INFORMATION EV-SCM Sounder Control Module F16N82026